











# **HV DC Contacto**

# SEV30AD HV DC Contactor



# USES

The utility model has the advantages that the utility model is provided with one normally open contact, which is suitable for charging piles, electric four wheeled vehicles, new energy vehicles, energy saving and environmental protection systems, road traffic lighting systems, programmable power supply and uninterruptible power supply equipment.

9	SEV_	<u>30</u>	<u>A</u>	<u>D</u>	<u>X</u>	<u>L</u>	<u> </u>	<u>/12V</u>
	1	2	3	4	5	6	7	8

- 1 Product type
- 2 Rated current
- 3 Circuit structure: A normally open; B normally closed
- 4 Coil type: D single coil; K Two joint magnetic retention(Single coil, Two joint self-locking); 2K Three joint magnetic retention(Double coil, Three joint self-locking)
- 5 Coil outgoing mode: X Wire (390mm); O Other
- 6 Mounting bracket type: L Vertical(default)
- 7 Other special functions: V with capacitive type load; N no polarity
- 8 Coil rated voltage: 6V,12V,24V,36V,48V,60V,72V,84V,120V,150V etc.

# USE OF THE ENVIRONMENT

#### ORDER INSTRUCTION

. 002 01 1112 21111				
Contact lead M5 tightening	⇒2.5 appropriate	U.N.W.	145g	
Coil lead mode	Wire dipping tin	Package QTY.	50PCS	
Ambient temperature	-40~+85℃		•	
Relative humidity	+20℃ 98%			
Vibration freq. atthe fixed	3G, 1 $\sim$ 50Hz amplitude 0.5mm			
Concussion	(60 $\sim$ 100) time/minute $\sim$			
Altitude	2000m			
Installation direction	Random	Mounting bracket type	L Vertical(default)	
International Protection	IP68			

#### ORDER FORM DESCRIPTION

When ordering, please state the following: name, full model, control coil voltage specification, installation frame type, whether with auxiliary contact, order quantity. For example: HV DC Contactor SEV30AD- $\neg\neg$ /24V 100pcs, indicating the load rated current 30A, without auxiliary contact, default mounting bracket, coil control voltage 24V purchase 100pcs. Special voltage specification products, such as user needs can be special order.









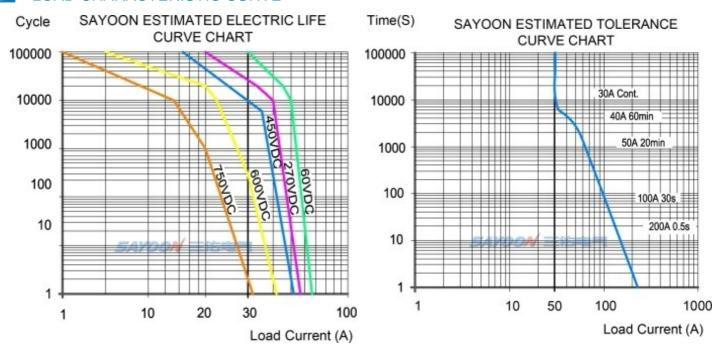


# TECHNICAL PARAMETERS

(Version 3.15)

SAYOON Product Type	SEV30AD
Contact form	1 NO(SPST-NO) or 1NC(SPST-NC)
Coil Rated voltage (DC V)	6V,12V,24V,36V,48V,60V,72V,84V,120V,150V etc.
Contact voltage (DC V)	5-1000V
Contact circuit rated load current (DC-1)	30A
Typical voltage drop across contacts per 30A	≯80mV
The cooling pull-in voltage at (20±5)℃ (V)	≯70%
The cooling drop-out voltage at (20±5)℃ (V)	<b>≯35%,</b> ≮5%
Working voltage range of 40°C coil	0.8-1.2Us
Drop-out time (n/o contacts to open)	20ms
Pull-in time (n/o contacts to close)	10ms
Maximum bounce time for contact connection	10ms
Maximum bounce time for contact disconnection	7ms
Insulation Resistance	100ΜΩ
Electric strength to resist	50Hz/60Hz 2200VAC 1minute
Typical fault currents which can be ruptured	400A/5ms at 48V DC
Coil power (W)	2-7
Temperature rise of coil (K)	≤55
Temperature rise on outgoing terminal (K)	≤65
Electrical life	Reference load characteristic curve
Mechanical life	300,000 times
Work specification	Continuous
Contact material	Alloy
Inrush time (max)	130ms
Maximum switching current	300A 320VDC (more than once)
Maximum switching power	100kW
Load terminal type	M5 Screw

#### LOAD CHARACTERISTIC CURVE











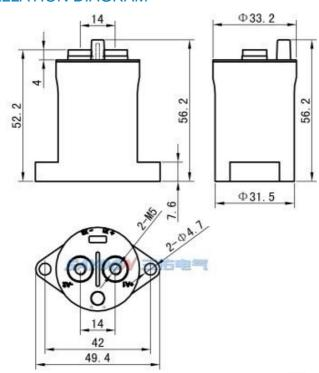


# OTHER TECHNICAL PARAMETERS

Coil terminal type	0.3 square silicone wire, 390mm long		
Testing organization certification	CE,FCC,RoHS		

Note: As regarding to the different using environments of customers which requires different focus of the functions, and in order to improve the comprehensive properties of our products, sayoon may adjust the coil parameters, temperature rise and so on. The above parameters are for reference only, For details, please refer to the guidelines for selection and use of the SAYOON DC contactor.

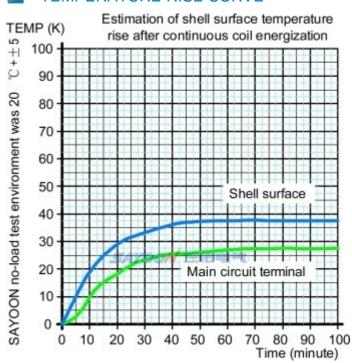
#### INSTALLATION DIAGRAM



# WIRING DIAGRAM

# Single Pole Single Throw Contactor. (One Normally Open) +A1.-A2 Main Contact Terminal +X1.-X2 Coil Terminal

#### TEMPERATURE RISE CURVE







SEVENADAGES, HUSKIMMM. POLOGIE REPUBLICANO PROPERTY HALLING TO SELECTION OF THE PROPERTY PROP









CE FC ROHS



#### **FEATURES**

Suitable for new energy electric vehicles, charging facilities, photovoltaic, wind power generation systems, automotive air conditioning, communication power, UPS, power and other electrical control circuit of the switch control, with small size, large load capacity, no spark, long service life, maintenance simple and other characteristics, by users. 1 DC high voltage power: the product cavity filled with rare mixed gas, arc cooling capacity, 2 control load capacity: with 30A-1000A, working voltage range of 5-1000VDC load capacity; 3 safety: insulation structure, can be in flammable or hazardous environment work, coil and contacts will not oxidation and pollution; 4, compared with similar products small size, light weight, power consumption. The product in accordance with the standard JB2286-78, JB3974-85, YD / 585-92, YD / T512-92 requirements, after the factory and relevant test unit test, meet the requirements of the standard specification, users use

ZHEJIANG SAYOON ELECTRIC CO.,LTD. Tel:++86-577-62620700 62620707 62626292 http://www.sayoon.com E-Mail: sayoon@sayoon.com