# TPC035C0004G01V1

3.5 inch, G+G structure capacitive touch panel



## **Table of Contents**

1 STRUCTURE	3
2 GENERAL FEATURES	
3 DIMENSION DRAWING	4
4 PIN DEFINITION	5
5 OPTICAL CHARACTERISTICS	5
6 RELIABILITY CONDITION	5
7 APPEARANCE TESTING	6
8 PRECAUTIONS FOR USE OF TOUCH SCREEN	9
	10

## 1 Structure

Structure	Materials	Description
Cover Lens	Glass	Thickness:0.70mm
SCA	Adhesive	Thickness:0.20mm
Sensor	Glass	Thickness:0.70mm

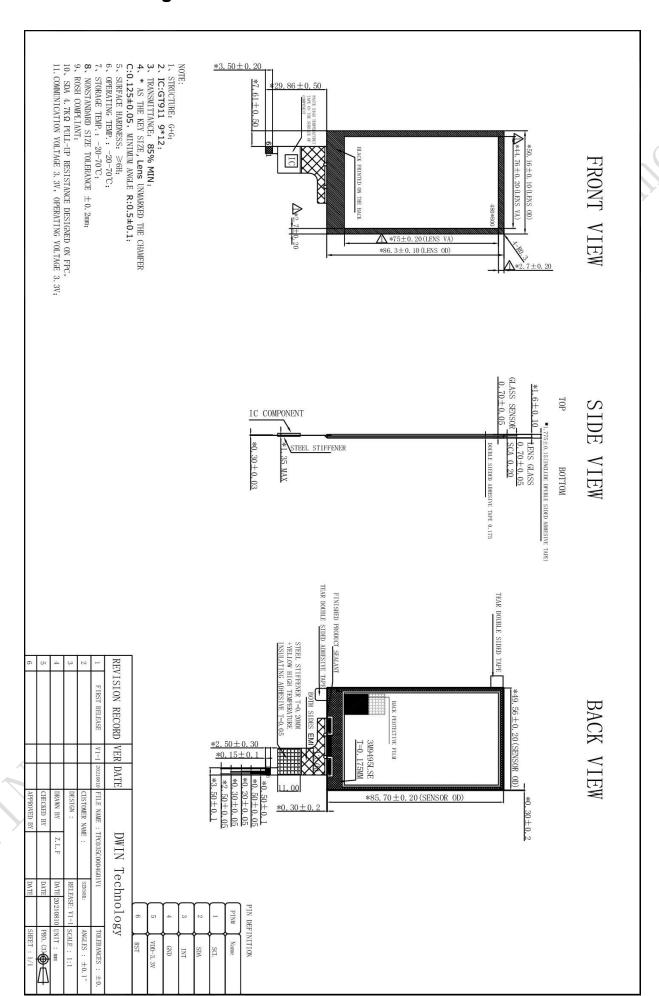
## **2 General Features**

Item	Description	Unit
Connection	COF	-
Screen Size	3.5	inch
Physical Dimension	50.160(W)*86.300(H)*1.775(T)	mm
View Area	44.76(W)*75.00(H)	mm
Support Operation	9*12 Channel	-
Surface Hardness	6H	-
Interface Type	I <sup>2</sup> C	-
Touch IC	GT911	-
Operating Temperature	-20~70	$^{\circ}$
Storage Temperature	-20~70	$^{\circ}$

Note: Compliant with the latest ROHS directive.

DWIN Technology 3 www.dwin-global.com

# 3 Dimension Drawing



## **4 PIN Definition**

PIN	Signal	Description	
1	SCL	I <sup>2</sup> C Serial Clock Input	
2	SDA	I <sup>2</sup> C Serial Data Input And Output	
3	INT	Interrupt	
4	GND	Ground	
5	VDD-3.3V	Power Voltage	
6	RST	Reset	

# **5 Optical Characteristics**

Item	Value	Remark
Light Transmittance	≥85%	) ·

Note: Light source C-light (Measure point: Center of the point)

# **6 Reliability Condition**

No.	Test Items	Test Condition	Remark
1	High Temperature Storage	70℃±2℃×72Hours	
2	Low Temperature Storage	-20℃±2℃×72Hours	
3	High Temperature, High Humidity Storage	60℃,90% RH 72Hours	
4	Thermal Shock	-20°C(30min)~25°C(5min)~60°C(30min), 50 cycles.	
5	ESD	Air: ±8KV. Contact: ±4KV.	
6	Ball Drop	Ball 25.4mm/64g/40cm drop one time on the center of lens VA, no defect.	

DWIN Technology 5 www.dwin-global.com

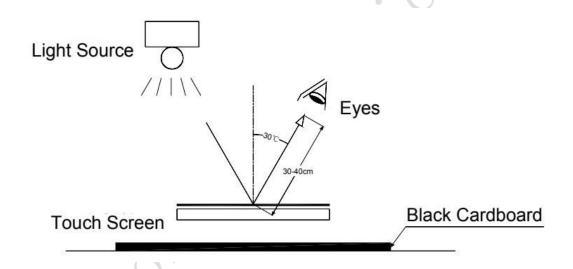
# 7 Appearance Testing

#### 7.1 Inspection Scope

This standard only applies to the view area. That is, all the appearance of bad, as long as it is outside the visible area, will not affect the product function and are not taken into account; all stains that can be wiped off with a soft cloth with neutral detergent or isopropyl alcohol are not taken into account. Definition of visible area: the area visible to the customer after assembly (generally the front window of the glass). The visible area of the panel includes the front screen-printed border of the panel and the window of the panel.

#### 7.2 Inspection Conditions

Healthy adults with visual acuity of 1.0 and above (with glasses or not), under a cool white fluorescent lamp of 20-40W (requiring the illumination of the inspection table between 500~1000 Lux), at a distance of 30-40 cm between the object and the inspector's eyes, and with black and white cardboard below the product as a backdrop, each piece of product inspection time does not exceed 12 seconds. As shown below.



# 7.3 Appearance Defect&Damage

View area(cover)

ltom	Specifications	Judgment Content		
Item	Specifications	View Area		Outside the VA
	D≦0.25mm	Negligible		
Spotted Foreign	0.25mm <d≤0.3mm< td=""><td colspan="2">N≤4(spacing at least10MM or more)</td><td>Negligible</td></d≤0.3mm<>	N≤4(spacing at least10MM or more)		Negligible
Object	0.3mm <d≤0.35mm< td=""><td colspan="2">N≤3(spacing at least10MM or more)</td><td>Negligible</td></d≤0.35mm<>	N≤3(spacing at least10MM or more)		Negligible
	D>0.35mm	Fault		Negligible
	W≤0.03mm or L<2.0mm		Negligible	
Linear Foreign	0.03 <w≤0.04mm And L≤3mm</w≤0.04mm 	N≤4(spacing at least10MM or more)		Negligible
Object	0.04 <w≤0.05mm And L≤3mm</w≤0.05mm 	N≤3(spacing at least10MM or more)		Negligible
	0.05mm <w< td=""><td colspan="2">Judged by the specifications of the punctate foreign body</td><td>Negligible</td></w<>	Judged by the specifications of the punctate foreign body		Negligible
	W≦0.03mm			
Countain	0.03 <w≤0.04mm And L≤5mm</w≤0.04mm 	Negligible		)
Scratch	0.04 <w≤0.05mm And L≤20mm</w≤0.05mm 	N≤3(spacing at least	:10MM or i	more) and DS>10mm
	0.05mm <w< td=""><td colspan="2">Judged by the specifications of point foreign boo</td><td>of point foreign body</td></w<>	Judged by the specifications of point foreign boo		of point foreign body
		ne entire screen into 9 pa between two defects ≥ 5r		
	D<0.20mm	Negligible	• •	o 0.2mm or more inwathe view area edge.
Air Bubbles Inside Adhesive	0.20mm <d≤0.30mm< td=""><td>N≤4 and DS&gt;10mm</td><td>Black f</td><td>frame area View area edge</td></d≤0.30mm<>	N≤4 and DS>10mm	Black f	frame area View area edge
13.130.13	0.30mm <d≤0.35mm< td=""><td>N≤3 and DS&gt;10mm</td><td>View area</td><td>a applied area</td></d≤0.35mm<>	N≤3 and DS>10mm	View area	a applied area
	0.35mm <d< td=""><td>Fault</td><td></td><td></td></d<>	Fault		

	or carrante, care			
	Fragments (Surface)	X≤0.5mm, Y≤0.5mm, Z≤1/2glass thickness	X	Negligible
Fragments	Fragments (Back)	X≤0.5mm, Y≤0.3mm, Z≤1/2glass thickness	X	Negligible
	Progress	sive crack	<b>X</b>	Fault
	D≲	<b>≤</b> 0.2		Negligible
Pinhole	0.2 <d< td=""><td>≤0.3mm</td><td>Glass edge</td><td>Ignored up to 1pcs</td></d<>	≤0.3mm	Glass edge	Ignored up to 1pcs
	0.3m	nm <d< td=""><td>Black frame applied area</td><td>Fault</td></d<>	Black frame applied area	Fault

#### 7.4 Others

This datasheet basically informs the product characteristics. You can contact us if you have further requirements.

DWIN Technology 8 www.dwin-global.com

#### 8 Precautions for Use of Touch Screen

- 8.1 Storage
- 8.1.1 The products should be stored within the storage temperature and humidity range, excluding any external loads.
- 8.1.2 The products should be stored in a suitable packing box.
- 8.1.3 Do not expose the product to water, organic solutions or acids for use or storage.
- 8.1.4 Do not expose the product to direct sunlight.
- 8.2 Unpacking
- 8.2.1 When you handle the product, hold the product by its body. Do not hold by the FPC tail.
- 8.2.2 Before opening the box, check the "UP/ DOWN" indicator.
- 8.3 Handling
- 8.3.1 When you handle the product, do not touch the sensor A.A area to avoid damage to the touch panel.
- 8.3.2 Please be careful not to exert any pressure on the heat-sealed FPC, heavy pressure may cause malfunction.
- 8.3.3 Do not depress or scratch the product with any object with a sharp edge to avoid scratch to the product surface.
- 8.3.4 Do not forcibly bend or fold the product.
- 8.3.5 Do not put heavy objects on the product.
- 8.3.6 Clean the product with a soft cloth or that with neutral detergent or alcohol. When contaminated by chemicals, wipe them off immediately with caution to avoid injury to human body.
- 8.4 Mounting
- 8.4.1 After removing the protective film and re-laminating it to the product surface, make sure the product surface is free of dirt.
- 8.4.2 When installing the bezel design, try to reduce the pressure of the bezel edge on the touch screen.
- 8.4.3 The end of the FPC must not be forcefully stressed or excessively bent to avoid conduction in the insulated area and break the wire.

DWIN Technology 9 www.dwin-global.com

## **9 TP Introduction**

#### 9.1 Process capacity

DWIN adopts the advanced laser cutting and CNC finishing cover production process in a total of 15,000 square meters of clean workshop, which centralized capacitive touch screen manufacturing of cover, ITO glass, nano-silver film, and back-end lamination, with a monthly output of about 1 million pieces.





100 meters long clean workshop achieving 6-station articulated automatic printing line



Automatic cleaning and tempering line

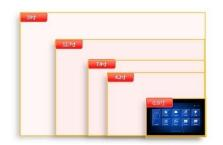


#### 9.2 ODM service

Customized sample orders are completed by the prototype line, and sample delivery is shortened to less than 5 days; after the deal is made, the order enters into 24H fully automated production line production, and the OCA bonding yield is up to 99.3% or more in large volume uninterrupted production. The ODM services available are as follows.

#### 9.2.1 Form factor

- 1. Non-conventional size within 0.9~37 inch
- 2. Circular screen
- 3. Cover shape: fillet, irregular and chamfer
- 4. Silkscreen color
- 5. Logo



Non-conventional size within 0.9-37 inch



Circular screen



Cover shape



Silkscreen color



LOGO

#### 9.2.2 Process

- 1. 2.5D solid
- 2. Visible in sunlight
- 3. Optical bonding
- 4. OCA bonding
- 5. GFF ultra-thin









## 9.2.3 Material

- 1. Anti-UV
- 2. Anti-fingerprint
- 3. Anti-glare





#### **Record of Revision**

Rev	Date	Description	Editor
00	2021-10-26	First Release	Yang Zehua
01	2024-07-10	English Version	Chen

Please contact us if you have any questions about the use of this document or our products, or if you would like to know the latest information about our products:

Customer service tel: + 86 400 018 9008

Customer service email: dwinhmi@dwin.com.cn

DWIN developer forum: https://forums.dwin-global.com/index.php/forums/

Thank you all for continuous support of DWIN, and your approval is the driving force of our progress!

## **Important Disclaimer**

DWIN reserves the right to make any changes to product designs without prior notice.

Customers should ensure strictly adhering to all the relevant standards and requirements during the product application process, including but not limited to functional safety, information security, and regulatory provisions.

DWIN shall not bear any joint and several liability for any consequences that may arise from customers' adoption of DWIN products. In particular, for risks that may lead to significant property losses, environmental hazards, personal injury, or even death, especially in high-risk application areas such as military applications, flammable and explosive places, and life-saving medical equipment, customers should independently assess the risks and take corresponding preventive and protective measures. DWIN shall not bear any relevant responsibility.